

CYCLON SELECTION GUIDE





MISSION STATEMENT

Always high performance. Always high-reliability battery products. Always.

Hawker 617 North Ridgeview Drive Warrensburg, Missouri 64093-9301, USA

(800) 964-2837 (660) 429-6437 (outside USA) (800) 283-2948 (fax) (660) 429-6397 (fax outside USA)

Internet address: www.hawker.invensys.com E-mail address: info@hepi.com (soon to be info.usa@hawker.invensys.com)





Certificate Number FM 32099 ISO 9001 Certified



Certificate Number EMS 39520 ISO 14001 Certified


CYCLON SELECTION GUIDE



TABLE OF CONTENTS

Company background	
Hawker	2
Services and applications	3
Features and benefits	4
Technical information	
Capacity as a function of temperature	6
State of charge	6
Storage time as a function of temperature	7
Voltage regulation	7
Charging	8
CYCLON Single Cells	
CYCLON product family	9
CYCLON alternate battery configurations	10
CYCLON standard battery descriptions	11
CYCLON Single Cell performance specifications	12
CYCLON Single Cell standard assemblies	13
CYCLON BC Single Cell performance specifications	14
CYCLON Single Cell mechanical specifications	15
CYCLON Single Cell constant current (CC)	
and constant power (CP) discharge graphs	16
CYCLON Monobloc	
4V/6V Monobloc performance specifications	17
4V/6V Monobloc standard assemblies	18
4V/6V Monobloc mechanical specifications	19
4V/6V Monobloc constant current (CC)	
and constant power (CP) discharge graphs	20
Quick reference list	
Standard product listinginside back	cover









HAWKER

Hawker, located in Warrensburg, Missouri, is part of the Hawker Group — the world's largest industrial battery group. Headquartered in the UK, Hawker has 20 manufacturing and assembly plants, almost 6,000 employees and a worldwide sales and distribution network. With valve regulated technology as its primary strength, Hawker is a major supplier to the standby, traction and specialty markets.



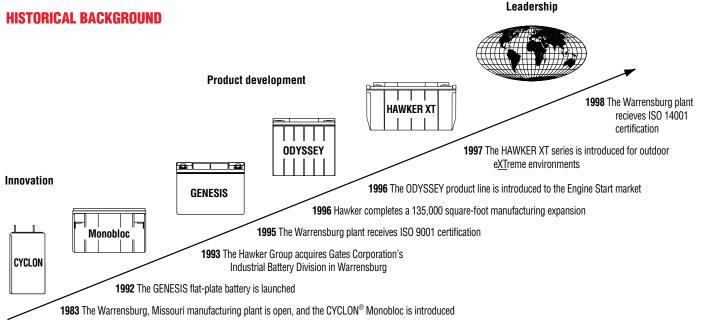
Hawker's Warrensburg plant covers 320,000 square feet and is situated on 33 acres

The Hawker Group is a member of Invensys plc, the global electronics and engineering business created from the merger of BTR plc and Siebe plc. With its headquarters in London and comprising of more than 500 companies, employing over 120,000 people, Invensys' vision is to be the global leader in the automation and controls industry.

Hawker was one of the first sealed-lead battery plants in the United States to receive its ISO 9001 certificate of registration, covering the company's product design, manufacturing, assembly and customer service functions. ISO 9001, including 20 key elements, assures customers that Hawker has a fully documented and implemented quality system that the company consistently follows.

The environmentally progressive Warrensburg plant covers 320,000 square feet on 33 acres and employs more than 400 people. Hawker was the first battery company in the United States to receive its ISO 14001 certification. ISO 14001 focuses on the environmental management system of the business and provides a systematic approach to resource conservation.

Hawker supports its customers through direct North American and global field sales offices, a select network of authorized North American Value Added Centers and multiple international distributors. Hawker offers technical support and customer service unparalleled in the industry. Additionally, the sales and support team is committed to meeting the individual application needs of each customer.



1973 Gates Corporation launches CYCLON — the world's first rechargeable sealed-lead cell

2



VALUE-ADDED SERVICES

In addition to our manufacturing capability, Hawker is proud to provide its customers with the following services:

- customized manufacturing design
- · battery recycling
- on-line Internet technical information
- charging support
- product testing
- on-site technical seminars
- battery samples
- application engineering
- technical documentation

APPLICATIONS

Batteries from Hawker's "pure lead-tin" family are used in a wide variety of standby and portable/cyclic applications including those in:

- telecommunications
- electronics
- uninterruptible power supplies
- defense installations
- aviation
- computer back-up
- electric vehicles
- medical equipment
- solar power
- lawn and garden equipment
- specialty engine start











FEATURES AND BENEFITS

Sealed pure-lead cells were invented by the Gates Corporation in 1973. The purity of the materials used is key to supporting this leadbattery's performance benefits. A longer service life, meaning fewer replacements and the cost associated with it, combined with higher reliability and fewer system failures, result in a lower long-term cost of ownership to the end user or equipment owner.

What are the advantages of Hawker technology?

1 POWER DENSITY—Per unit weight, the power provided by pure lead-tin products offers the greatest high-rate power density for your energy dollar. CYCLON's greater volumetric power allows engineers to consider more energy-supporting features or design smaller, lighter packages.

At high-rate and pulse discharges, Hawker's CYCLON products offer the best performance value when compared with competitive product in applications at less than 100 minutes of discharge.

2 CYCLE LIFE—Compared to competitive lead products (offering up to 200 full cycles), pure lead-tin batteries provide 50% to 200% greater full cycle capability. CYCLON product will deliver more than 300 cycles (100% DOD, C/5). And, because CYCLON incorporates a high vent-pressure design, Hawker's products experience no "dry out" failure mode from repeated recharges.

FLOAT LIFE—Conventional sealed-lead batteries vary greatly in specified standby life: from three to six years at 20° C, C/20. CYCLON, however, offers a ten-year design life at 25° C, C/5, to 80% of rated capacity. At 20° C, CYCLON single cells offer a fifteen-year design life.

4 HIGH STABLE VOLTAGE DELIVERY—The high stable voltage delivery of a pure lead-tin battery results from its low internal resistance. The flat discharge voltage profile of our batteries, similar to nickel cadmium, combined with our products' low internal resistance,

means our batteries are able to discharge and recharge their power more quickly and efficiently and offer greater application flexibility. The pure lead-tin construction also gives more watts-per-unit weight at high discharge rates.

WIDEST TEMPERATURE RANGE—Due to the product's strong construction and high vent pressures, these cells will maintain their performance and physical parameters in extreme conditions. At high temperatures, the chemical reaction in a battery that causes aging is accelerated. Pure lead-tin technology resists that chemical reaction more effectively than alloyed lead, thus allowing a battery to have a longer service life. At high temperatures, when conventional lead batteries experience internal moisture loss from venting and case side wall distention, the CYCLON Single Cell, with its steel can (jack-et) and 50psi vent, does not experience these life-robbing conditions. CYCLON has twice the delivered capacity of conventional sealed-lead batteries at temperatures below -20° C, offering unparalleled low-temperature performance.

Our batteries have thinner plates, and therefore greater plate surface area than conventional sealed-lead, thick plate batteries. As a result our batteries can reach a high state of charge in fast-charging applications in one-fourth the time of conventional, sealed-lead, thickplate batteries. This is 50% to 100% overall better performance for your energy dollar.

6 RUGGED CONSTRUCTION—Due to their strong external packaging and internal pure lead-tin composition, Hawker's products can withstand not only extreme temperatures but also harsh usage.

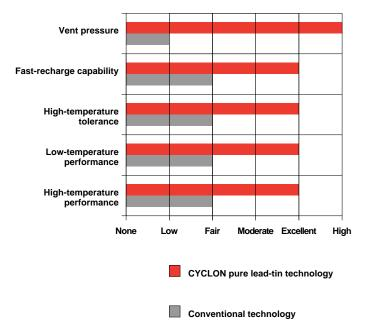
CYCLON Single Cell external cases are constructed from UL 94V-0 flame-rated materials. CYCLON products are shock and vibration resistant, designed to offer higher tolerance levels to meet demanding applications, including those in commercial and outdoor applications. The company's focus on battery-case integrity and high vent pressure, coupled with pure lead-tin's low grid-corrosion rate, means CYCLON cells and Monoblocs provide the longest service life possible.

	Design	Construction	Operating range	Voltages
CYCLON Single Cells	3 atm venting pressure	Metal outer case & spiral construction	-65°C to +80°C	2 volt cells
Monobloc	0.5 atm venting pressure	Plastic outer case & spiral construction	-40°C to +40°C	4 & 6 volt units

CYCLON/MONOBLOC COMPARISON CHART



THE PURE LEAD-TIN ADVANTAGE



Each plastic Monobloc consists of Single Cell elements, internally connected to provide a 4 or 6 volt unit. Monoblocs or Single Cells can be connected in series or parallel to achieve the required voltage or capacity. Monoblocs and Single Cells are supplied with spade terminals making electrical connections quick and easy. Additionally, Hawker products offer the highest vent pressure in the market. As a result, our batteries are more resistant to venting and dryout from continuous overcharge in standby applications.

7 FASTEST RECHARGE—Hawker's pure lead-tin chemistry allows our batteries and cells to offer the highest recharge efficiency of any sealed-lead battery on the market. With pure lead-tin, you can achieve a 95% state of recharge in less than one hour—without loss of capacity or electrolyte using conventional constant-voltage charging techniques.

Flexible charging options are possible with CYCLON Single Cells and Monoblocs, as no current limit is required when using a constant voltage charger.

ORIENTATION/PLACEMENT/TRANSPORT—Due to the products' mechanical design, CYCLON can be mounted and operated in any position, an attractive feature for less accessible areas.

CYCLON Single Cells offer UL 94V-0 flame-retardant packaging, thus allowing the mounting of systems in sensitive areas and human

environments. Plus, the unique and flexible 2-volt CYCLON Single Cell allows you to design your system using an almost infinite number of packaging/design configurations.

Effective September 30, 1995, CYCLON Single Cells and Monoblocs were classified as "nonspillable batteries", and are excepted from the Department of Transportation's comprehensive packaging requirements if the following conditions are satisfied: (1) The battery is protected against short circuits and is securely packaged and (2) The battery and outer packaging must be plainly and durably marked "NONSPILLABLE" or "NONSPILLABLE BATTERY". CYCLON shipments from Hawker Warrensburg location, will be properly labeled in accordance with applicable regulations. **Packaging changes performed at other locations may require additional labeling, since in addition to the battery itself containing the required marking, the outer packaging of the battery must also contain the required marking: "NONSPILLABLE" or "NONSPILLABLE BATTERY".**

CYCLON Single Cells and Monoblocs have been tested and determined to be in compliance with the vibration and pressure differential tests contained in 49 CFR § 173.159(d).

Because CYCLON Single Cells and Monoblocs are classified as "Nonspillable" and meet the conditions above, [from § 173.159(d)] they do not have an assigned UN number nor do they require additional DOT hazard labeling.

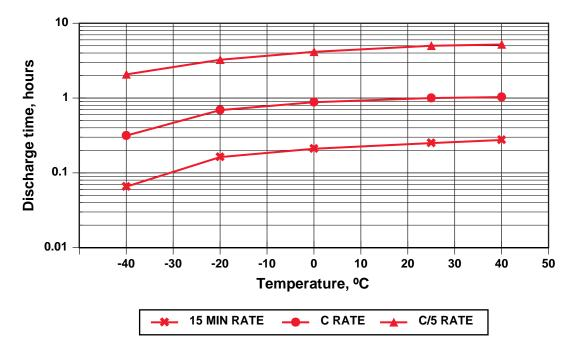
The regulation change effective September, 1995, was to clarify and distinguish to shippers and transporters, all batteries that have been tested and determined to be in compliance with the DOT Hazardous Material Regulations, the International Civil Aeronautics Organization (ICAO), and the International Air Transport Association (IATA) Packaging Instruction 806 and Special Provision A67, and therefore excepted from all other requirements of these regulations and classified as a "nonspillable battery".

9 SHELF LIFE—Pure lead-tin batteries have an extremely low self-discharge rate, thus providing extended storage capability while maintaining high state-of-charge levels for dependable operation.

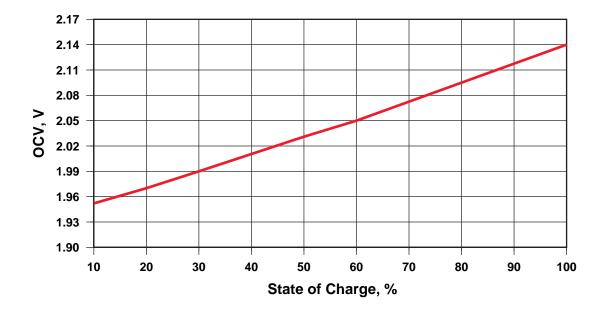
CYCLON Single Cells and Monoblocs have a shelf life more than two times that of conventional lead batteries. To assure maximum reliability, Hawker recommends that all stored cells/batteries be recharged (boost charged) once every 24 months or when the open circuit voltage drops to 2.00 volts per cell, whichever occurs earlier. Inventory should be checked more frequently if storage temperature regularly exceeds 25°C.



CAPACITY AS A FUNCTION OF TEMPERATURE FOR CYCLON SINGLE CELLS & MONOBLOCS (USE GRAPH UP TO 40°C FOR MONOBLOCS)

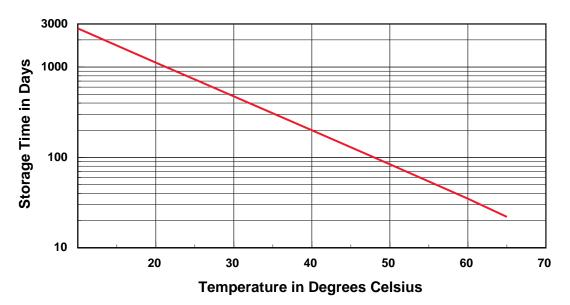


STATE OF CHARGE FOR CYCLON SINGLE CELLS & MONOBLOCS

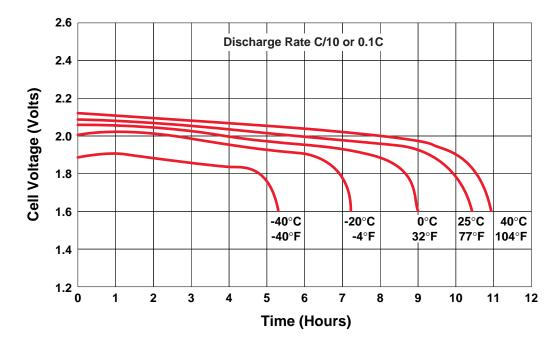




STORAGE TIME AS A FUNCTION OF TEMPERATURE FOR CYCLON SINGLE CELLS & MONOBLOCS *(FULLY CHARGED CELL)*



VOLTAGE REGULATION FOR CYCLON SINGLE CELLS & MONOBLOCS





CHARGING RECOMMENDATIONS:

Broadly speaking, a battery may be recharged using either a constant voltage (CV) charger or a constant current (CC) charger, or a modification of either or both of these.

The exact regime chosen generally depends upon the time and economic constraints imposed by the system. Constant current charging is widely used in cyclic applications where a recharge must be accomplished in a relatively short time period. Constant voltage charging, where a single voltage level is applied across the battery terminals, is the most suitable method to recharge CYCLON products. Depending on the CV charger's current limit, it is possible to recharge these batteries from a 100% discharged condition to better than 95% state of charge in less than one hour, using only the cyclic charge voltage.

Constant voltage charging

Constant voltage (CV) charging should be within the following ranges:

Fast Chargers:	Per cell: 2.45 to 2.50 volts @ 25°C 12 volts: 14.70 to 15.0 volts @ 25°C
Float Chargers:	Per cell: 2.27 to 2.35 volts @ 25°C 12 volts: 13.62 to 14.10 volts @ 25°C

To avoid thermal runaway in warmer temperatures, and to improve charge acceptance in colder temperatures, the charger voltage should be compensated by approximately 3 millivolts per cell per degree Centigrade variance from 25°C. This is a negative coefficient, with the voltage being lowered as the temperature increases, and vice versa.

There is no need to limit the inrush current to the battery during the initial phase of constant voltage charging. The internal resistance of Hawker CYCLON Single Cells and Monoblocs allows for large inrush current without damage. Since not all of the charge returned is accepted to replenish the electro-chemical potential, a good rule of thumb to use is that the charge returned should be 105% to 110% of the capacity delivered on the previous discharge.

Most current waveforms are not pure DC nor are they pure sine waves. Therefore, *consult the Hawker Application Support Department for assistance* when evaluating the charger current waveforms for your specific application.



CYCLON PRODUCT FAMILY (All capacities at 10 hr. rate 25°C to 1.67 vpc)

CYCLON 2V single cell:

						DIMENSIC	INS	
Products (capacity)	Part Number	Internal res. of fully charged cell $m\Omega @ 25^{\circ}C$	Nominal short circuit current for charged cell	Diameter in. (mm)	Height in. (mm)	Height with terminals in. (mm)	Weight oz. (gm)	Tabs in. (mm)
D cell (2.5Ah)	0810-0004	5.0	400A	1.35 (34.3)	2.41 (61.2)	2.68 (68.1)	6.28 (178.0)	.187 x .025 (4.75 x 0.64)
DT cell (4.5Ah)	0860-0004	5.0	400A	1.35 (34.3)	3.78 (96.0)	4.05 (102.9)	9.68 (274.4)	.187x .025 (4.75 x 0.64)
X cell (5.0Ah)	0800-0004	3.5	570A	1.75 (44.5)	2.87 (72.9)	3.21 (81.5)	12.77 (362.0)	.250 x .025 (6.35 x 0.64)
E cell (8.0Ah)	0850-0004	3.0	665A	1.75 (44.5)	3.94 (100.1)	4.28 (108.7)	17.28 (489.9)	.250 x .025 (6.35 x 0.64)
J cell (12.0Ah)	0840-0004	2.5	800A	2.04 (51.8)	4.85 (123.2)	5.34 (135.6)	29.60 (839.2)	0.312 x 0.032 (7.92 x 0.81)
BC cell (25Ah)	0820-0004	1.5	1335A	2.57 (65.3)	6.25 (158.8)	6.82 (173.2)	58.88 (1669.2)	M6 (-) and M8 (+) terminals

CYCLON 4V monobloc:

		Internal res. of fully charged	Nominal short			DIMENS	ONS	
	Part Number	Monobloc m Ω @ 25°C	circuit current for charged Monobloc		Width in. (mm)	Height in. (mm)	Weight Ib. (kg)	Tabs in. (mm)
D (2.5Ah)	0819-0010	10.0	400A	3.13 (79.5)	1.81 (46.0)	2.75 (69.9)	.80 (.36)	0.187 x .025 (4.75 x 0.64)
X (5.0Ah)	0809-0010	7.0	570A	3.80 (96.5)	2.12 (53.8)	3.02 (76.7)	1.62 (.74)	.250 x .025 (6.35 x 0.64)
E (8.0Ah)	0859-0010	6.0	665A	3.81 (96.8)	2.13 (54.1)	4.00 (101.6)	2.11 (.96)	0.250 x .025 (6.35 x 0.64)

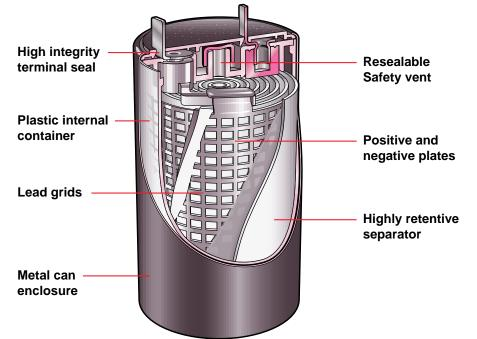
CYCLON 6V monobloc:

		Internal res. of fully charged	Nominal short			DIMENS	ONS	
Products (capacity)	Part Number	Monobloc m Ω @ 25°C	circuit current for charged Monobloc		Width in. (mm)	Height in. (mm)	Weight Ib. (kg)	Tabs in. (mm)
D (2.5Ah)	0819-0012	15.0	400A	4.48 (113.8)	1.81 (46.0)	2.75 (69.9)	1.15 (.52)	0.187 x .025 (4.75 x 0.64)
X (5.0Ah)	0809-0012	10.0	570A	5.48 (139.2)	2.12 (53.8)	3.02 (76.7)	2.16 (.98)	0.250 x .025 (6.35 x 0.64)
E (8.0Ah)	0859-0012	8.0	665A	5.48 (139.2)	2.13 (54.1)	4.00 (101.6)	3.15 (1.43)	0.250 x .025 (6.35 x 0.64)

All dimensions, excluding weight and tabs, are maximum

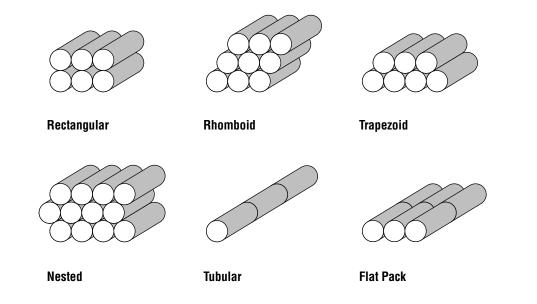


CYCLON SINGLE CELL



ALTERNATIVE BATTERY CONFIGURATIONS

Standard battery configurations are rectangular in overall shape. A sample of other possible configurations are illustrated below. These can be held together with tape (offering the lowest cost and minimum electrical and mechanical protection) or by shrink wrapping. The CYCLON Single Cell can be custom configured in virtually an infinite number of designs.



10



CYCLON STANDARD BATTERY DESCRIPTIONS

CYCLON cells are ideal for small ampere-hour applications up to 25Ah. The sealed-lead construction uses a starved-electrolyte system and a patented grid-alloy providing numerous advantages.

Standard batteries are offered based on combinations of the previously described CYCLON cells and are available in 6 and 12 volt configurations with capacities ranging from 2.5Ah to 25Ah.

Battery Packages

Rigid plastic cases or shrink wrap packaging are available.

Rigid Plastic

Cases are available for most designs in either flame-retardant ABS Cycolac (General Electric) material, meeting UL 94V-0 flammability rating, or Styrene (available only in 2X3 D and X battery configurations). Some cases have mounting holes. Rigid plastic cases are recommended for applications in which the battery must withstand vibration, movement or extreme weather conditions.

Shrink Wrap

Shrink wrap packaging is less expensive and smaller in size and weight. A plastic extrusion insulates the battery top and keeps the cells in line. A heavy duty shrink sleeve holds the cells firmly in place. Shrink wrap packaging is recommended for applications in which the battery remains stationary.

Battery Terminations for Single Cell and Monoblocs Tab/Stud

Cell size	Dimensions
D	.187" X .025"
DT	.187" X .025"
Х	.250" X .025"
E	.250" X .025"
J	.312" X .032"
BC	6mm post (negative)
	8mm post (positive)

BC Quick Disconnect Terminals

AMP series 250 Faston terminals are available for BC batteries.

Connection Terminations

A wide variety of terminations are offered. For recommendations or to specify; contact your Hawker Territory Manager or battery assembler.

Fusible Links

Specify your requirement.

Lead Wires

Stranded copper wire with insulation meeting UL1015 specifications (Red +, Black -). Standard leads extend 9 inches outside the battery pack. Ends are stripped and dipped in wax, which must be removed before use.

Standard wire gauges are:

D batteries	18AWG, UL1015
DT batteries	16AWG, UL1015
X batteries	16AWG, UL1015
E batteries	14AWG, UL1015
J batteries	14AWG, UL1015
BC batteries	12AWG, UL1015

Varying lead lengths and gauges are also available; please specify to your Hawker Territory Manager or battery assembler.

Intercell Connections

Standard

D, DT, X and E batteries—welded tin-plated steel connector J batteries—soldered, stranded wire BC batteries—solid copper

For vibration-prone applications

D, DT, X, E and J batteries—soldered, stranded wire BC batteries—braided copper straps

Tab Adapters (D, DT, X, and E)

Available to convert .187" tabs to .250" tabs, 0.032" thick, and vice versa.





Constant current discharge/amps to 1.67 vpc @ 25°C

	DURATION									
Products	5 min.	10 min.	15min.	30 min.	60 min.	90 min.	5 hr.	8 hr.	10 hr.	20 hr.
D cell (2.5Ah)	14.8	8.1	5.9	3.4	1.9	1.4	.48	.32	.26	.13
DT cell (4.5Ah)	25.2	15.0	11.2	6.6	3.7	2.6	.85	.55	.45	.24
X cell (5.0Ah)	27.3	17.8	13.2	7.0	3.9	2.8	.96	.61	.50	.26
E cell (8.0Ah)	41.7	26.4	19.0	11.0	6.2	4.4	1.6	1.0	.81	.42
J cell (12.0Ah)	51.7	38.1	29.4	18.0	9.2	6.5	2.3	1.5	1.20	.66

Constant power discharge/watts per cell to 1.67 vpc @ 25°C

	DURATION									
Products	5 min.	10 min.	15min.	30 min.	60 min.	90 min.	5 hr.	8 hr.	10 hr.	20 hr.
D cell (2.5Ah)	26.4	16.1	11.6	6.7	3.8	2.7	.94	.61	.50	.25
DT cell (4.5Ah)	45.0	28.1	21.0	12.5	7.1	5.1	1.7	1.1	.90	.46
X cell (5.0Ah)	45.4	31.9	23.9	13.9	7.8	5.6	1.9	1.2	1.0	.51
E cell (8.0Ah)	77.8	51.0	35.5	21.1	12.4	8.9	3.1	2.0	1.6	.85
J cell (12.0Ah)	90.4	68.4	53.4	31.6	18.3	13.2	4.7	3.0	2.3	1.3

Charging/Temperature/Life:

CHARGING PER CELL			TEMPERAT	URE RANGE	LIFE EXPECTANCY		
Products	Cyclic	Float	Storage & discharge	Charge	C/5 Cycle life 100% DOD	Float life at 25°C (20°C)	
D, DT, X, E & J cell	CV 2.45–2.50 CC*	CV 2.27–2.35 CC*	-65°C to +80°C	-40°C to +80°C	300	10 years (15 years)	

Maximum recommended storage time before recharge—24 months @ 25°C or 2.0vpc, whichever is earlier

Atmospheric pressure range—Vacuum to 8 atmospheres

* Users planning to use CC should consult the Hawker Application Support Department


UL Recognized Component. Meets UL 1989


Caution: Batteries contain toxic materials (Pb and H_2SO_4) • Avoid short circuit • Do not charge in gas-tight container Sealed-lead rechargeable battery must be recycled or disposed of properly. Contact Hawker Customer Service for details.


CYCLON SINGLE CELL STANDARD ASSEMBLIES
















CYCLON 6 Volt 1x3 Shrink Wrap

Product Number	Description	Length in. (mm)	Width in. (mm)	Height in. (mm)	Weight Ibs. (kg)	Leads
0810-0102	2.5Ah D Dbl. Slot	4.05 (102.9)	1.48 (37.6)	2.66 (67.6)	1.23 (.56)	No
0810-0103	2.5Ah D	4.05 (102.9)	1.48 (37.6)	2.66 (67.6)	1.25 (.57)	Yes
0860-0102	4.5Ah DT Dbl. Slot	4.05 (102.9)	1.48 (37.6)	4.03 (102.4)	2.07 (.94)	No
	4.5Ah DT	4.05 (102.9)	1.48 (37.6)	4.03 (102.4)	2.09 (.95)	Yes
0800-0102	5.0Ah X Dbl. Slot	5.25 (133.4)	1.87 (47.5)	3.12 (79.2)	2.48 (1.13)	No
	5.0Ah X	5.25 (133.4)	1.87 (47.5)	3.12 (79.2)	2.52 (1.14)	Yes
0850-0102	8.0Ah E Dbl. Slot	5.25 (133.4)	1.87 (47.5)	4.19 (106.4)	3.49 (1.58)	No
0850-0103	8.0Ah E	5.25 (133.4)	1.87 (47.5)	4.19 (106.4)	3.53 (1.60)	Yes

CYCLON 6 Volt 1x3 ABS Case

Product Number	Description	Length in. (mm)	Width in. (mm)	Height in. (mm)	Weight Ibs. (kg)	Leads
0810-0011	2.5Ah D Dbl. Slot	4.23 (107.4)	1.55 (39.4)	2.75 (69.9)	1.33 (.60)	No
0810-0077	2.5Ah D Sing. Slot	4.23 (107.4)	1.55 (39.4)	2.75 (69.9)	1.37 (.62)	Yes
0800-0011	5.0Ah X Dbl. Slot	5.44 (138.2)	1.96 (49.8)	3.16 (80.3)	2.71 (1.23)	No
0800-0071	5.0Ah X Sing. Slot	5.44 (138.2)	1.96 (49.8)	3.16 (80.3)	2.74 (1.24)	Yes

CYCLON 12 Volt 2x3 Shrink Wrap

Product Number	Description	Length in. (mm)	Width in. (mm)	Height in. (mm)	Weight Ibs. (kg)	Leads
0810-0114	2.5Ah D Dbl. Slot	4.05 (102.9)	2.82 (71.6)	2.67 (67.8)	2.48 (1.13)) No
0810-0115	2.5Ah D	4.05 (102.9)	2.82 (71.6)	2.67 (̀67.8)́	2.50 (1.14)	Yes
0860-0114	4.5Ah DT Dbl. Slot	4.05 (102.9)	2.82 (71.6)	4.03 (102.4)	3.88 (1.76)) No
0860-0115	4.5Ah DT	4.05 (102.9)	2.82 (71.6)	4.03 (102.4)	3.91 (1.77)	Yes
0800-0114	5.0Ah X Dbl. Slot	5.25 (133.4)	3.68 (93.5)	3.13 (79.5)	4.93 (2.24)) No
0800-0115	5.0Ah X	5.25 (133.4)	3.68 (93.5)	3.13 (79.5)	4.97 (2.26)	Yes
0850-0114	8.0Ah E Dbl. Slot	5.25 (133.4)	3.68 (93.5)	4.19 (106.4)	6.73 (3.05)) No
0850-0115	8.0Ah E	5.25 (133.4)	3.68 (93.5)	4.19 (106.4)	6.77 (3.07)) Yes

CYCLON 12 Volt 2x3 ABS and Styrene Cases

Product Number	Description	Length in. (mm)	Width in. (mm)	Height in. (mm)	Weight Ibs. (kg)	Leads
0810-0008	2.5Ah D Dbl. Slot	4.23 (107.4)	2.88 (73.2)	2.72 (69.1)	2.68 (1.22)	No
0810-0067*	2.5Ah D (Styrene)	4.23 (107.4)	2.97 (75.4)	2.73 (69.3)	2.63 (1.19)	Yes
0800-0008	5.0Ah X Dbl. Slot	5.44 (138.2)	3.70 (94.0)	3.14 (79.8)	5.34 (2.42)	No
0800-0047*	5.0Ah X (Styrene)	5.44 (138.2)	3.70 (94.0)	3.19 (81.0)	5.22 (2.37)	Yes

CYCLON 12 Volt 1x6 Shrink Wrap

Product Number	Description	Length in. (mm)	Width in. (mm)	Height in. (mm)	Weight Ibs. (kg)	Leads
0810-0108	2.5Ah D Dbl. Slot	8.08 (205.2)	1.48 (37.6)	2.66 (67.6)	2.49 (1.13)	No
0810-0109	2.5Ah D	8.08 (205.2)	1.48 (37.6)	2.66 (67.6)	2.52 (1.14)	Yes
0860-0108	4.5Ah DT Dbl. Slot	8.08 (205.2)	1.48 (37.6)	4.03 (102.4)	3.88 (1.76)	No
0860-0109	4.5Ah DT	8.08 (205.2)	1.48 (37.6)	4.03 (102.4)	3.91 (1.77)	Yes
0800-0108	5.0Ah X Dbl. Slot	10.48 (266.2)	1.87 (47.5)	3.12 (79.2)	4.99 (2.27)	No
0800-0109	5.0Ah X	10.48 (266.2)	1.87 (47.5)	3.12 (79.2)	5.03 (2.28)	Yes
0850-0108	8.0Ah E Dbl. Slot	10.48 (266.2)	1.87 (47.5)	4.19 (106.4)	6.73 (3.05)	No
0850-0109	8.0Ah E	10.48 (266.2)	1.87 (47.5)	4.19 (106.4)	6.77 (3.07)	Yes

CYCLON 12 Volt 1x6 ABS Case

Product Number	Description	Length in. (mm)	Width in. (mm)	Height in. (mm)	Weight Ibs. (kg)	Leads
0810-0016	2.5Ah D Dbl. Slot	8.25 (209.6)	1.55 (39.4)	2.74 (69.6)	2.74 (1.24)	No
0810-0075	2.5Ah D Sing. Slot	8.25 (209.6)	1.55 (39.4)	2.74 (69.6)	2.76 (1.25)	Yes
0800-0016	5.0Ah X Dbl. Slot	10.66 (270.8)	1.96 (49.8)	3.15 (80.0)	5.20 (2.36)	No
0800-0072	5.0Ah X Sing. Slot	10.66 (270.8)	1.96 (49.8)	3.15 (80.0)	5.24 (2.38)	Yes

All dimensions, excluding weight, are maximum







Constant current discharge/amps to 1.67 vpc @ 25°C

		DURATION									
Products	5 min.	10 min.	15min.	30 min.	60 min.	90 min.	5 hr.	8 hr.	10 hr.	20 hr.	
BC cell (25Ah)	118.3	72.8	54.3	32.2	19.3	14.0	4.85	3.14	2.55	1.33	

Constant power discharge/watts per cell to 1.67 vpc @ 25°C

	DURATION									
Products	5 min.	10 min.	15min.	30 min.	60 min.	90 min.	5 hr.	8 hr.	10 hr.	20 hr.
BC cell (25Ah)	197.3	142.4	105.5	63.5	36.8	25.6	9.20	6.04	4.95	2.60

Charging/Temperature/Life:

	CHARGING	PER CELL	TEMPERAT	URE RANGE	LIFE EXPECTANCY		
Products	Cyclic	Float	Storage & discharge	Charge	C/5 Cycle life 100% DOD	Float life at 25°C (20°C)	
BC cell (25Ah)	CV 2.45–2.50 CC*	CV 2.27–2.35 CC*	-65°C to +80°C	-40°C to +80°C	300	10 years (15 years)	

Maximum recommended storage time before recharge—24 months @ 25°C or 2.0vpc, whichever is earlier

Atmospheric pressure range—Vacuum to 8 atmospheres

Mounting—Terminal torque must not exceed 35 in-lbs. (3.95 nm)

* Users planning to use CC should consult the Hawker Application Support Department



CYCLON 12 Volt 2x3 25.0Ah Case

Product Number	Description	Length in. (mm)	Width in. (mm)	Height in. (mm)	Weight L Ibs. (kg)	.eads
0820-0020	BC Double Slot, Copper Straps	8.05 (204.5)	5.45 (138.4)	7.25 (184.2)	22.86 (10.4)	No

All dimensions, excluding weight, are maximum

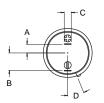
UL Recognized Component. Meets UL 1989

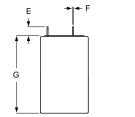
Caution: Batteries contain toxic materials (Pb and H_2SO_4) • Avoid short circuit • Do not charge in gas-tight container Sealed-lead rechargeable battery must be recycled or disposed of properly. Contact Hawker Customer Service for details.

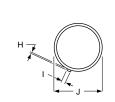


CYCLON SINGLE CELL MECHANICAL SPECIFICATIONS (E, G, H & J — MAXIMUM)

		DIMENSIONS in. (mm)									
Products	A	В	C	D	E	F	G	н	1	J	Weight oz. (gm)
D cell	0.27 (6.9)	0.51 (13.0)	.187 (4.75)	22°	0.27 (6.9)	0.025 (0.64)	2.41 (61.2)	0.05 (1.3)	0.13 (3.3)	1.35 (34.3)	6.28 (178.0)
DT cell	0.27 (6.9)	0.51 (13.0)	.187 (4.75)	22°	0.27 (6.9)	0.025 (0.64)	3.78 (96.0)	0.05 (1.3)	0.13 (3.3)	1.35 (34.3)	9.68 (274.4)
X cell	0.29 (7.4)	0.61 (15.5)	0.250 (6.35)	22°	0.34 (8.6)	0.025 (0.64)	2.87 (72.9)	0.06 (1.5)	0.14 (3.6)	1.75 (44.5)	12.77 (362.0)
E cell	0.29 (7.4)	0.61 (15.5)	0.250 (6.35)	22°	0.34 (8.6)	0.025 (0.64)	3.94 (100.1)	0.06 (1.5)	0.14 (3.6)	1.75 (44.5)	17.28 (489.9)
J cell	0.32 (8.1)	0.74 (18.8)	0.312 (7.92)	22°	0.49 (12.4)	0.032 (0.81)	4.85 (123.2)	0.05 (1.3)	0.15 (3.8)	2.04 (51.8)	29.60 (839.2)





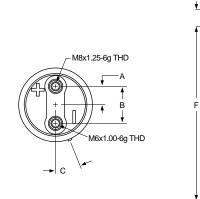


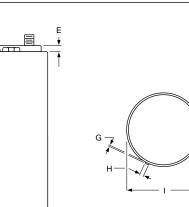
CYCLON BC SINGLE CELL MECHANICAL SPECIFICATIONS (F, G & I - MAXIMUM)

					DIMENS	SIONS in. (m	m)			
Products	A	В	C	D	E	F	G	H	I.	Weight Ib. (kg)
BC cell	0.65 (16.5)	1.30 (33.0)	22°	0.57 (14.5)	0.22 (5.6)	6.25 (158.8)	0.06 (1.5)	0.13 (3.3)	2.57 (65.3)	3.68 (1.67)

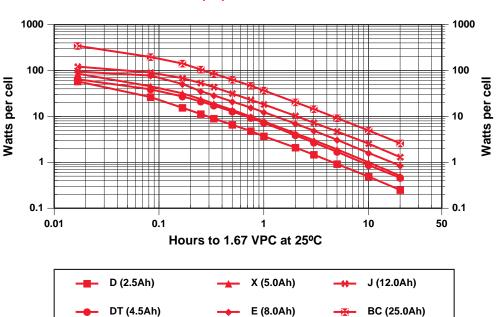
Ē

D



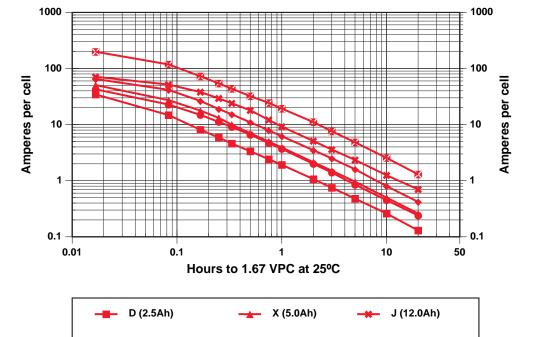






CYCLON SINGLE CELL CONSTANT POWER (CP) DISCHARGE

DT (4.5Ah)



E (8.0Ah)

BC (25.0Ah)

CYCLON SINGLE CELL CONSTANT CURRENT (CC) DISCHARGE





4V & 6V Constant current discharge/amps to 1.67 vpc @ 25°C:

	DURATION										
					DONATION						
Products	5 min.	10 min.	15min.	30 min.	60 min.	90 min.	5 hr.	8 hr.	10 hr.	20 hr.	
D (2.5Ah)	14.3	8.1	5.9	3.4	1.9	1.4	.48	.32	.26	.13	
D (2.3AII)	14.5	0.1	5.9	3.4	1.9	1.4	.40	.32	.20	.13	
X (5.0Ah)	28.9	18.1	13.5	7.1	4.0	2.8	1.0	.61	.52	.26	
E (8.0Ah)	41.7	26.4	19.0	11.0	6.2	4.4	1.6	1.0	.81	.42	

4V & 6V Constant power discharge/watts per cell to 1.67 vpc @ 25°C:

	DURATION									
Products	5 min.	10 min.	15min.	30 min.	60 min.	90 min.	5 hr.	8 hr.	10 hr.	20 hr.
D (2.5Ah)	25.3	15.9	11.7	6.8	3.8	2.7	.93	.60	.49	.25
X (5.0Ah)	48.8	32.3	24.2	13.8	7.8	5.6	2.0	1.2	1.0	.52
E (8.0Ah)	77.8	51.0	35.5	21.1	12.4	8.9	3.1	2.0	1.7	.85

Charging/Temperature/Life:

	CHARGING P	ER BATTERY	TEMPERATU	RE RANGE	LIFE	LIFE EXPECTANCY	
Products	Cyclic	Float	Storage, discharge & charge	Safety pressure relief valve	C/5 Cycle life 100% DOD	Float life at 25°C (20°C)	
4V D, X, & E Monobloc	CV 4.90–5.00 CC*	CV 4.54–4.70 CC*	-40°C to +40°C	8 psi	300	Up to 8 yrs. (Up to 8 yrs.)	
6V D, X, & E Monobloc	CV 7.35–7.50 CC*	CV 6.81–7.05 CC*	-40°C to +40°C	8 psi	300	Up to 8 yrs. (Up to 8 yrs.)	

* Users planning to use CC should consult the Hawker Application Support Department

Maximum recommended storage time before recharge—24 months @ 25°C or 2.0vpc, whichever is earlier

Atmospheric pressure range—Vacuum to 2 atmospheres

Mounting—Each monobloc is equipped with mounting holes in the cover. The tightening torque for mounting the monobloc is 25 in-lbs. When using 4 mounting bolts, small spacers (washers) 1 to 3 mm thick should be placed between the battery and the mounting surface to prevent bowing or stressing the battery case.

UL Recognized Component. Meets UL 1989

Caution: Batteries contain toxic materials (Pb and H₂SO₄) • Avoid short circuit • Do not charge in gas-tight container Sealed-lead rechargeable battery must be recycled or disposed of properly. Contact Hawker Customer Service for details.











CYCLON 4 Volt Monoblocs

Product	Description	Length	Width	Height	Weight
Number		in. (mm)	in. (mm)	in. (mm)	Ibs. (kg)
0819-0010	4V, 2.5Ah Monobloc	3.13 (79.5)	1.81 (46.0)	2.75 (69.9)	.80 (.36)
0809-0010	4V, 5.0Ah Monobloc	3.80 (96.5)	2.12 (53.8)	3.02 (76.7)	1.62 (.74)
0859-0010	4V, 8.0Ah Monobloc	3.81 (96.8)	2.13 (54.1)	4.00 (101.6)	2.11 (.96)

CYCLON 6 Volt Monoblocs

Product	Description	Length	Width	Height	Weight
Number		in. (mm)	in. (mm)	in. (mm)	Ibs. (kg)
0819-0012	6V, 2.5Ah Monobloc	4.48 (113.8)	1.81 (46.0)	2.75 (69.9)	1.15 (.52)
0809-0012	6V, 5.0Ah Monobloc	5.48 (139.2)	2.12 (53.8)	3.02 (76.7)	2.16 (.98)
0859-0012	6V, 8.0Ah Monobloc	5.48 (139.2)	2.13 (54.1)	4.00 (101.6)	3.15 (1.43)

CYCLON 12 Volt 2x3 Monoblocs

Product	Description	Length	Width	Height	Weight
Number		in. (mm)	in. (mm)	in. (mm)	Ibs. (kg)
0819-0020	12V, 2.5Ah, 2x3	4.48 (113.8)	3.52 (89.4)	2.77 (70.4)	2.30 (1.04)
0809-0020	12V, 5.0Ah, 2x3	5.48 (139.2)	4.18 (106.2)	3.04 (77.2)	4.32 (1.96)
0859-0020	12V, 8.0Ah, 2x3	5.48 (139.2)	4.18 (106.2)	4.02 (102.1)	6.30 (2.86)

CYCLON 12 Volt 1x6 Monoblocs

Product	Description	Length	Width	Height	Weight
Number		in. (mm)	in. (mm)	in. (mm)	Ibs. (kg)
0809-0016	12V, 2.5Ah, 1x6 12V, 5.0Ah, 1x6 12V, 8.0Ah, 1x6	8.84 (224.5) 10.88 (276.4) 10.88 (276.4)	2.12 (53.8)	2.77 (70.4) 3.04 (77.2) 4.02 (102.1)	2.30 (1.04) 4.32 (1.96) 6.30 (2.86)

All dimensions, excluding weight, are maximum





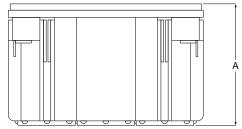
CYCLON 4V MONOBLOC MECHANICAL SPECIFICATIONS (A, B & C — MAXIMUM)

		DIMENSIONS in. (mm)								
Products	A	В	C	D	E	Weight Ib. (kg)	Tabs			
D Monobloc	2.75	3.13	1.81	.61	1.23	.80	0.187 in. x 0.025 in.			
	(69.9)	(79.5)	(46.0)	(15.5)	(31.2)	(.36)	(4.75 mm x 0.64 mm)			
X Monobloc	3.02	3.80	2.12	.73	1.45	1.62	0.250 in. x 0.025 in.			
	(76.7)	(96.5)	(53.8)	(18.5)	(36.8)	(.74)	(6.35 mm x 0.64 mm)			
E Monobloc	4.00	3.81	2.13	.73	1.45	2.11	0.250 in. x 0.025 in.			
	(101.6)	(96.8)	(54.1)	(18.5)	(36.8)	(.96)	(6.35 mm x 0.64 mm)			

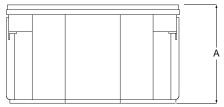
CYCLON 6V MONOBLOC MECHANICAL SPECIFICATIONS (A, B & C - MAXIMUM)

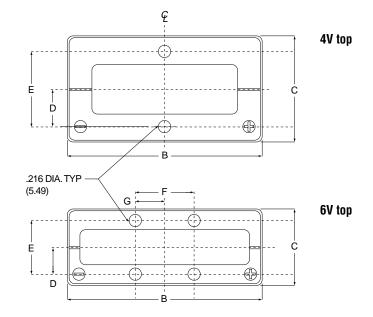
	DIMENSIONS in. (mm)								
Products	A	В	C	D	E	F	G	Weight Ib. (kg)	Tabs
D Monobloc	2.75	4.48	1.81	.61	1.23	1.33	.67	1.15	0.187 in. x 0.025 in.
	(69.9)	(113.8)	(46.0)	(15.5)	(31.2)	(33.8)	(17.0)	(.52)	(4.75 mm x 0.64 mm)
X Monobloc	3.02	5.48	2.12	.73	1.45	1.71	.86	2.12	0.250 in. x 0.025 in.
	(76.7)	(139.2)	(53.8)	(18.5)	(36.8)	(43.4)	(21.8)	(.98)	(6.35 mm x 0.64 mm)
E Monobloc	4.00	5.48	2.13	.73	1.45	1.71	.86	3.15	0.250 in. x 0.025 in.
	(101.6)	(139.2)	(54.1)	(18.5)	(36.8)	(43.4)	(21.8)	(1.43)	(6.35 mm x 0.64 mm)

D Monobloc



X & E Monobloc

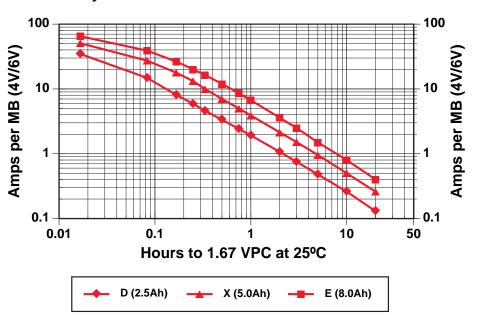




Certificate Number EMS 39520, ISO 14001 Certified Certificate Number FM 32099, ISO 9001 Certified © 2000 HAWKER, CYCLON SELECTION GUIDE, THIRD EDITION

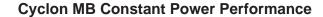


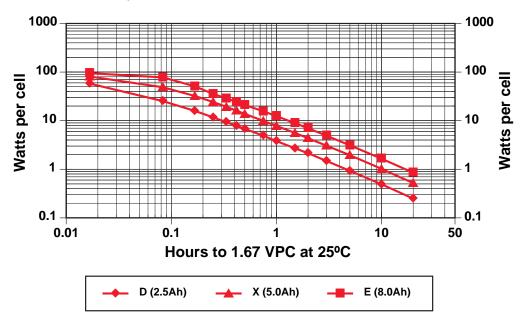
4V/6V MONOBLOC CONSTANT CURRENT (CC) CURVES TO 1.67 VPC



Cyclon MB Constant Current Performance

4V/6V MONOBLOC CONSTANT POWER (CP) CURVES TO 1.67 VPC









HAWKER STANDARD PRODUCT LIST

ART				PERFORMANCE	MECHANICAL
UMBER	DESCRIPTION	VOLTAGE	10 Hr RATE	SPECIFICATIONS	SPECIFICATIONS
810-0004	D Single Cell (Dsc)	2V	2.5Ah	page 12	page 15
860-0004	DT Single Cell (DTsc)	2V	4.5Ah	page 12	page 15
300-0004	X Single Cell (Xsc)	2V	5.0Ah	page 12	page 15
850-0004	E Single Cell (Esc)	2V	8.0Ah	page 12	page 15
840-0004	J Single Cell (Jsc)	2V	12.0Ah	page 12	page 15
820-0004	BC Single Cell (BCsc)	2V	25.0Ah	page 14	page 15
	STANDARD BATTERY DESIGNS			p==5+	
ART				PERFORMANCE	MECHANICAL
UMBER	DESCRIPTION	VOLTAGE	10 Hr RATE	SPECIFICATIONS	SPECIFICATIONS
310-0102	1x3 Dsc, double slot, shrink wrap	6V	2.5Ah	page 12	page 13
310-0103	1x3 Dsc. shrink wrap. leads	6V	2.5Ah	page 12	page 13
310-0011	1x3 Dsc, double slot, ABS case	6V	2.5Ah	page 12	page 13
10-0077	1x3 Dsc, single slot, ABS case, leads	6V	2.5Ah	page 12	page 13
60-0102	1x3 DTsc, double slot, Ab3 case, leads	6V	4.5Ah	page 12	page 13
60-0103	1x3 DTsc, shrink wrap, leads	6V	4.5Ah	page 12	page 13
00-0102	1x3 Xsc, double slot, shrink wrap	6V	5.0Ah	page 12	page 13
00-0103	1x3 Xsc, shrink wrap, leads	6V	5.0Ah	page 12	page 13
00-0011	1x3 Xsc, double slot, ABS case	6V	5.0Ah	page 12	page 13
00-0071	1x3 Xsc, single slot, ABS case, leads	6V	5.0Ah	page 12	page 13
50-0102	1x3 Esc, double slot, shrink wrap	6V	8.0Ah	page 12	page 13
50-0103	1x3 Esc, shrink wrap, leads	6V	8.0Ah	page 12	page 13
10-0108	1x6 Dsc, double slot, shrink wrap	12V	2.5Ah	page 12	page 13
10-0109	1x6 Dsc, shrink wrap, leads	12V	2.5Ah	page 12	page 13
10-0016	1x6 Dsc, double slot, ABS case	12V	2.5Ah	page 12	page 13
10-0075	1x6 Dsc, single slot, ABS case, leads	12V	2.5Ah	page 12	page 13
810-0114	2x3 Dsc, double slot, shrink wrap	12V	2.5Ah	page 12	page 13
10-0115	2x3 Dsc, shrink wrap, leads	12V	2.5Ah	page 12	page 13
310-0008	2x3 Dsc. double slot. ABS case	12V	2.5Ah	page 12	page 13
10-0067*	2x3 Dsc, Styrene case, leads	12V	2.5Ah	page 12	page 13
60-0108	1x6 DTsc, double slot, shrink wrap	12V	4.5Ah	page 12	page 13
60-0109		12V 12V	4.5Ah		
	1x6 DTsc, shrink wrap, leads			page 12	page 13
60-0114	2x3 DTsc, double slot, shrink wrap	12V	4.5Ah	page 12	page 13
60-0115	2x3 DTsc, shrink wrap, leads	12V	4.5Ah	page 12	page 13
800-0108	1x6 Xsc, double slot, shrink wrap	12V	5.0Ah	page 12	page 13
800-0109	1x6 Xsc, shrink wrap, leads	12V	5.0Ah	page 12	page 13
00-0016	1x6 Xsc, double slot, ABS case	12V	5.0Ah	page 12	page 13
800-0072	1x6 Xsc, single slot, ABS case, leads	12V	5.0Ah	page 12	page 13
800-0114	2x3 Xsc, double slot, shrink wrap	12V	5.0Ah	page 12	page 13
800-0115	2x3 Xsc, shrink wrap, leads	12V	5.0Ah	page 12	page 13
800-000	2x3 Xsc. double slot. ABS case	12V	5.0Ah	page 12	page 13
00-0047*	2x3 Xsc, Styrene case, leads	12V	5.0Ah	page 12	page 13
50-0108	1x6 Esc, double slot, shrink wrap	12V	8.0Ah	page 12	page 13
50-0109	1x6 Esc, shrink wrap, leads	12V	8.0Ah	page 12	page 13
50-0109	2x3 Esc, double slot, shrink wrap	12V 12V	8.0Ah	page 12	page 13
50-0114 50-0115	2x3 Esc, shrink wrap, leads	12V 12V	8.0Ah	page 12	page 13
20-0020	2x3 BCsc, double slot, copper strap	12V 12V	25.0Ah	page 12	page 13
DNOBLOC (n		· / / V	20.0/11	pugo i r	pugo in
RT				PERFORMANCE	MECHANICAL
JMBER	DESCRIPTION	VOLTAGE	10 Hr RATE	SPECIFICATIONS	SPECIFICATIONS
19-0010	D Monobloc (Dmb)	4V	2.5Ah	page 17	page 19
09-0010	X Monobloc (Xmb)	4V 4V	5.0Ah		
		4V 4V		page 17	page 19
59-0010	E Monobloc (Emb)		8.0Ah	page 17	page 19
19-0012	D Monobloc (Dmb)	6V	2.5Ah	page 17	page 19
09-0012	X Monobloc (Xmb)	6V	5.0Ah	page 17	page 19
59-0012	E Monobloc (Emb)	6V	8.0Ah	page 17	page 19
	ANDARD BATTERY DESIGNS				
RT	DECODIDATION	10.7.07	40 U. B	PERFORMANCE	MECHANICAL
JMBER	DESCRIPTION	VOLTAGE	10 Hr RATE	SPECIFICATIONS	SPECIFICATIONS
19-0016	1x6 Dmb	12V	2.5Ah	page 17	page 18
19-0020	2x3 Dmb	12V	2.5Ah	page 17	page 18
09-0016	1x6 Xmb	12V	5.0Ah	page 17	page 18
809-0020	2x3 Xmb	12V	5.0Ah	page 17	page 18
03-0020					
359-0020 359-0016	1x6 Emb	12V	8.0Ah	page 17	page 18

CAPACITY RATINGS BASED ON END OF DISCHARGE VOLTAGE OF 1.67 VOLTS/CELL AT 25°C *Consult Hawker Customer Service Department for availability; due to special assembly





HAWKER

617 NORTH RIDGEVIEW DRIVE • WARRENSBURG • MISSOURI 64093-9301 • USA TELEPHONE (800) 964-2837 • (OUTSIDE USA) (660) 429-6437 • FAX (800) 283-2948 • (OUTSIDE USA) (660) 429-6397 E-MAIL info@hepi.com (soon to be info.usa@hawker.invensys.com) INTERNET ADDRESS www.hawker.invensys.com

An Invensys company